

Our possion is enclosures.

# **Inquiry form multiPANEL**

**Customer:** 

**Contact partner:** 

Phone:

**Email address:** 

**Quantity:** 

**Target price:** 





#### **Standard execution**

Surface coating: Powder coating RAL 9005 deep black

Front plate: 3mm, silver anodised

Lock and hinge: RAL 9005 deep black

Decorative inlay surface: Stainless steel inlay V2A

Ingress protection: IP65 / EN 60529

Temperature range: -20°C bis +60°C

External dimension max.: 800 x 800mm

External dimension min.: 150 x 150mm



## Our possion is enclosures.

## Enclosure-/Front plate dimensions H x W

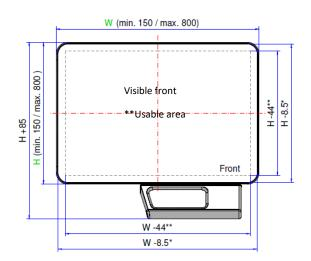
Enclosure HxW: \_\_\_\_\_mm Front plate

Front plate HxW: \_\_\_\_\_mm

Dimension by installed equipment

## MPD 70 (with permanently connected front plate)





## **Rear wall variants MPD 70**







MPD 7000 MPD 7011 MPD 7012

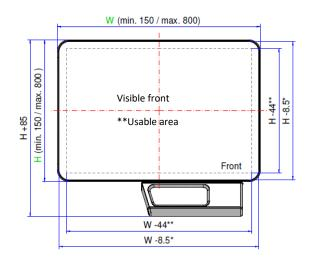




Our possion is enclosures.

## MPD 85 (with permanently connected





## **Rear wall variants MPD 85**







**HMI Panel** 

**SIEMENS** 

**BECKHOFF** 

Bar A member of the ABB Group

**Rockwell** Automation



Schneider Electric

AD\4NTECH

Others:\_\_\_\_\_

Circulation of air distance consider?

Further installed eqipment, e.g. switch, push botton and so on.



### Others / Accessories

Handle with stainless steel inlay (Dimension min. 300mm, with coupling min. 625mn
---

**Emblem by stainless steel inlay** 

**Emblem by front plate** 

Screen printing

Digital printing

**Profile handle** 

on both sides

Down (only without panel coupling)

\*Keyboard tray (450mm)

Rigid (15° grade)

Swiveling, stageless

Mouse trav

\*Keyboard tray shortened (380mm) for keyboards with a trackball

(\*Enclosure amplitude min. 334mm)

Special colour inkl. rear wall RAL-Classic:

Special colour front plate RAL-Classic:

## Mounting on suspension system profiPLUS

Upright version \*\*

Hanging Version \*\*

Desk coupling \*

**VESA 75 \*** 

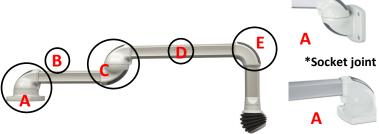
\* Mounting only on bolted flush rear wall

**VESA 100 \*** 

\*\* Mounting only on 70mm front profile

Wall connection \*\*







adjustment smart



\*Socket joint smart



Socket joint profile adjustment smart



Signal light adaption

Support profile 1 B 250mm 500mm 750mm

Intermediate joint

1000mm

1500mm

mm

## Support profile 2 D

250mm

500mm

750mm

1000mm

1500mm

**Elbow** 

Signal light adaption

#### Universal socket joint adjustment smart



Universal wall joint adjustment smart



mm



## **Vertical installation**



\*\*Wall joint, vertical



\*Socket joint, vertical



\*\*Base

mm



\*\*Mobile Base



#### \*\*It's not allowed with intermediate joint!

## Support profil 1 B

250mm

500mm

750mm

1000mm

1500mm

## Support profil 2 C

250mm

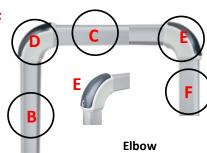
500mm mm

Support profil 3 F 250mm

500mm

750mm

1000mm





#### **Enclosure couplings**

#### \*Panel coupling



hanging



**Elbow** 

upright

#### \*Panel coupling N



hanging



upright

#### **Elbow panel coupling**



hanging



upright



hanging



#### \*Profile lenght F

L = 250mm

L = 500mm

L =750mm L = 1000mm

L = \_\_\_\_\_mm

#### \*Desk coupling N



hanging

right



upright

## Elbow desk coupling N



hanging



#### **VESA Adapter**



## **Wall - Profile mounting**

#### Wall connection



## Cable busching

above

below



#### Cable bushing

right

left